

Manual: Correcting translations on the school projects platforms

Nina van Tent

05/09/2024

→ THE EUROPEAN SPACE AGENCY

ESA UNCLASSIFIED - For ESA Official Use Only

1. Login



Log into the platform via:

- cansat.esa.int/admin
- mooncampchallenge.org/admin
- climatedetectives.esa.int/admin
- trainlikeanastronaut.org/admin

You can log into the platform with your national organiser's user account. If you don't have an account, please request it.

For Astro Pi the translation function is not available.

Username or Email Address	
Password	
Remember Me Log In	
Lost your password?	
← Go to CanSat	
English (UK) Change	

💳 🔜 📲 🚍 💳 🕂 📲 🔚 🔚 📰 🔚 📲 🔚 🔤 🐜 🕼 🔛 🐜 🖬 🗮 📰 🖛 🚱

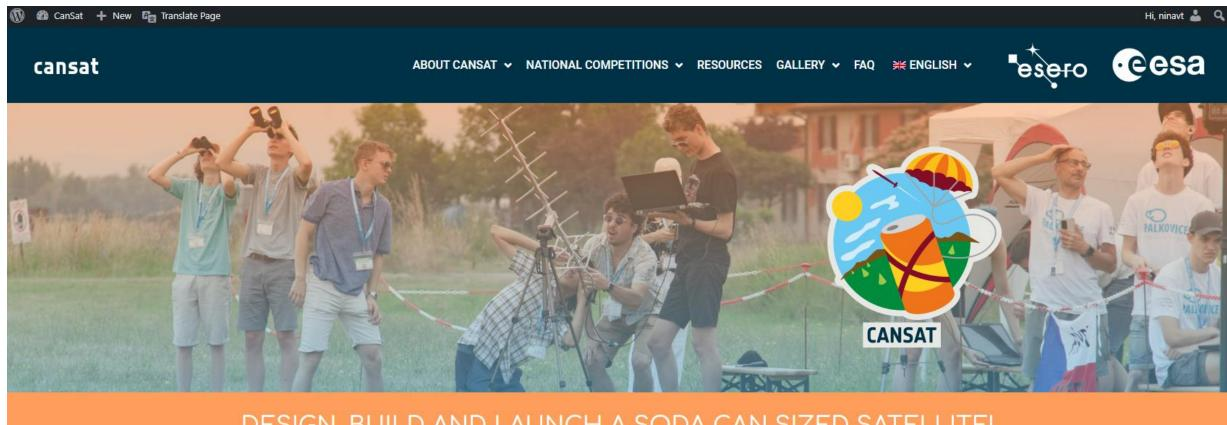
2. Click on the icon with the house



🚯 😭 CanSat 🕂 Ne	ew 🛯 😰 Translate Site						Hi, ninavt 👗
🚳 Visit Site	rofile					Screen Options 🔻	Help 🔻
9] Media	Personal Options						
🐣 Profile 🔷	Admin Colour Scheme	• Default	🔘 Light	O Modern	O Blue		
a Translate Site							1
 Collapse menu 		○ Coffee	○ Ectoplasm	O Midnight	Ocean		
		⊖ Sunrise					
	Toolbar	\checkmark Show toolbar when viewing site					
	Language 🕰	English (UK)					
	Name						

3. Go to the page you want to change

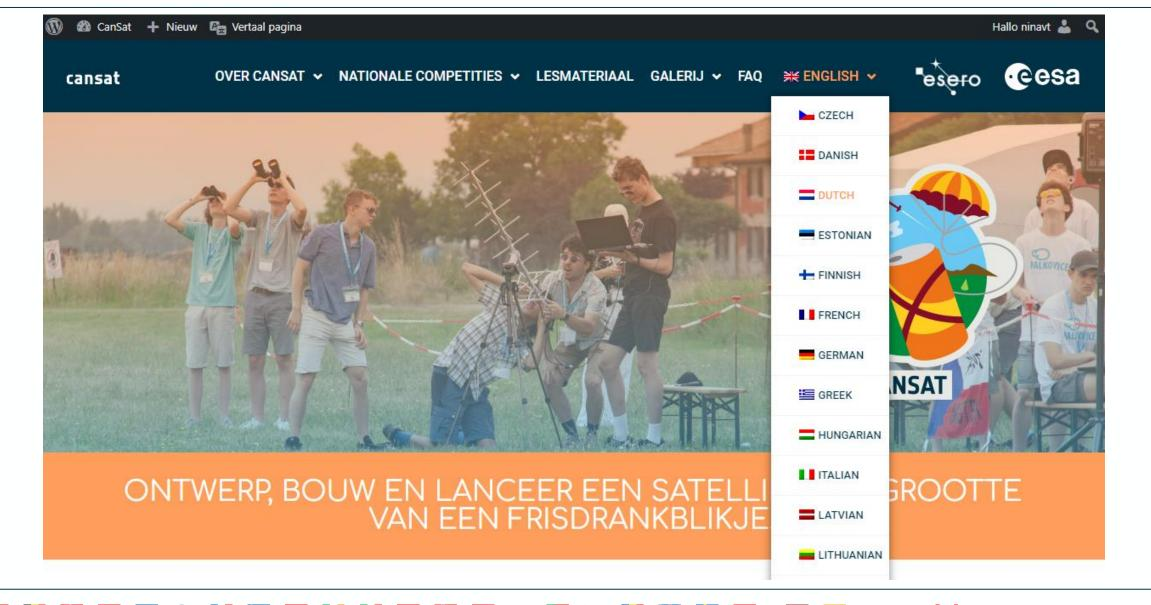




DESIGN, BUILD AND LAUNCH A SODA CAN SIZED SATELLITE!

4. Switch to your language





→ THE EUROPEAN SPACE AGENCY

-

5

5. Open the translation toolbox

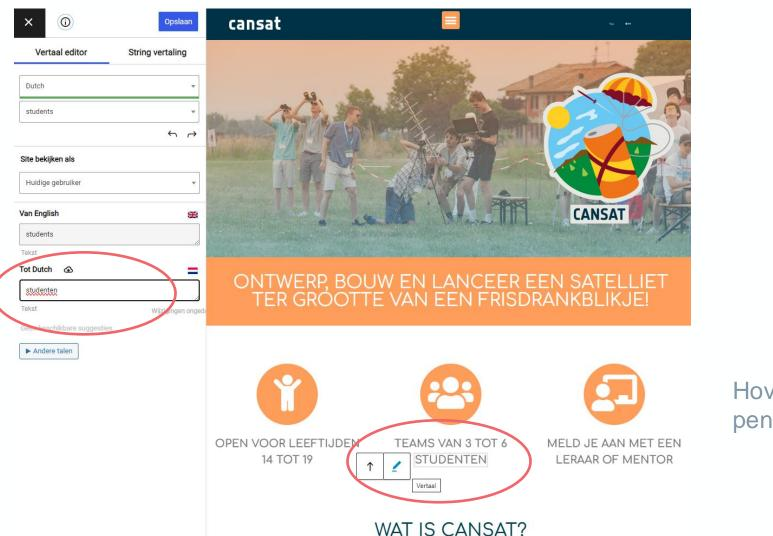




→ THE EUROPEAN SPACE AGENCY

6. Click on the pencil icon to edit text





Hover over the text and select the pencil icon to change the translation.

7. Edit the text and don't forget to SAVE ! ③



